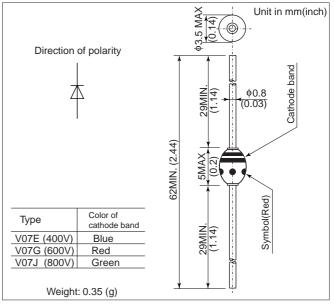


FEATURES

- Transient surge voltage protection.
- Diffused-junction. Glass passivated and encapsulated.

OUTLINE DRAWING



ABSOLUTE MAXIMUM RATINGS

Items	Ту	ре	V07E	V07G	V07J			
Repetitive Peak Reverse Voltage	V_{RRM}	V	400	600	800			
Peak Reverse Power	P _{RM}	W	40(Tj = 165°C,Pulse duration 1ms Non-repetitive)					
Average Forward Current	I _{F(AV)}	А	$1.3 \left(\begin{matrix} \text{Single-phase half sine wave } 180^\circ \text{ conduction} \\ T_L = 90^\circ \text{C}, \text{ Lead length } = 10 \text{mm} \end{matrix} \right)$					
Surge(Non-Repetitive) Forward Current	I _{FSM}	А	40(Without PIV, 10ms conduction, Tj = 175°C start)					
I ² t Limit Value	l ² t	A ² s	6.4(Time = 2 ~ 10ms, I = RMS value)					
Operating Junction Temperature	Tj	°C	-65 ~ +175					
Storage Temperature	T _{stg}	°C	-65 ~ +200					

Notes (1) Lead mounting : Lead temperature 300°C max. to 3.2mm from body for 5sec. max..

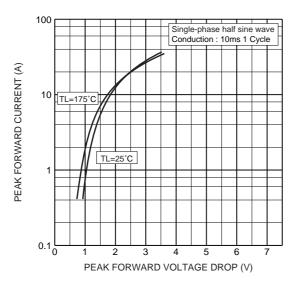
(2) Mechanical strength : Bending 90°×2 cycles or 180°×1 cycle, Tensile 2kg, Twist 90°×1 cycle.

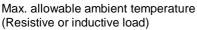
CHARACTERISTICS(T_L=25°C)

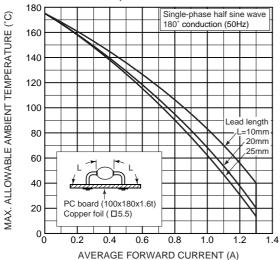
Items	Symbols	Units	Min.	Тур.	Max.	Test Conditions
Peak Reverse Current	I _{RRM}	μA	_	0.6	10	All class, Rated V_{RRM}
Peak Forward Voltage	V _{FM}	V	_	_	1.1	I_{FM} =1.3Ap, Single-phase half sine wave 1 cycle
Reverse Recovery Time	trr	μs	_	3.0	_	I _F =2mA, V _R =-15V
Avalanche Voltage	V _{AVL}	V	V _{RRM}	_	1600	I_{RM} =1.0mA, Single-phase half sine wave 1 pps, Time \leq 5s
Steady State Thermal Impedance	R _{th(j-a)} R _{th(j-l)}	°C/W	_	_	80 50	Lead length = 10 mm

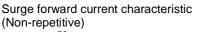
V07

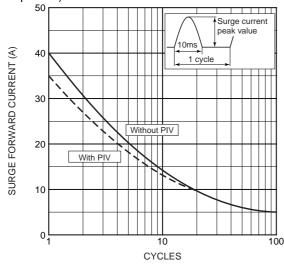
Forward characteristics



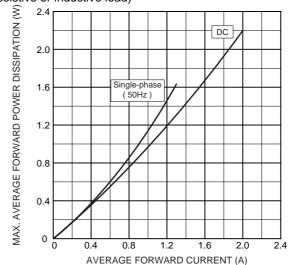




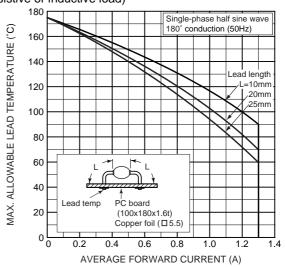




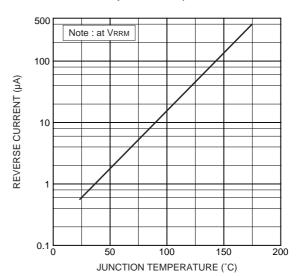
Max. average forward power dissipation (Resistive or inductive load)



Max. allowable lead temperature (Resistive or inductive load)



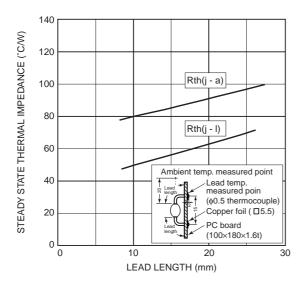
Typ. Reverse current vs. junction temperature

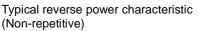


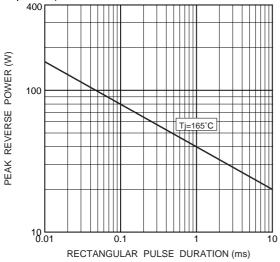
HITACHI

V07

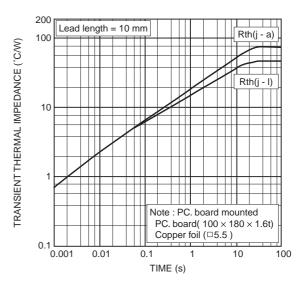
Steady-state thermal impedance



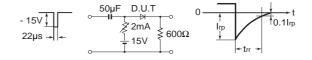




Transient thermal impedance



Reverse recovery time (trr) test circuit



HITACHI

HITACHI POWER SEMICONDUCTORS

Notices

- 1. The information given herein, including the specifications and dimensions, is subject to change without prior notice to improve product characteristics. Before ordering, purchasers are adviced to contact Hitachi sales department for the latest version of this data sheets.
- 2.Please be sure to read "Precautions for Safe Use and Notices" in the individual brochure before use.
- 3.In cases where extremely high reliability is required(such as use in nuclear power control, aerospace and aviation, traffic equipment, life-support-related medical equipment, fuel control equipment and various kinds of safety equipment), safety should be ensured by using semiconductor devices that feature assured safety or by means of users' fail-safe precautions or other arrangement. Or consult Hitachi's sales department staff.
- 4.In no event shall Hitachi be liable for any damages that may result from an accident or any other cause during operation of the user's units according to this data sheets. Hitachi assumes no responsibility for any intellectual property claims or any other problems that may result from applications of information, products or circuits described in this data sheets.
- 5.In no event shall Hitachi be liable for any failure in a semiconductor device or any secondary damage resulting from use at a value exceeding the absolute maximum rating.
- 6.No license is granted by this data sheets under any patents or other rights of any third party or Hitachi, Ltd.
- 7. This data sheets may not be reproduced or duplicated, in any form, in whole or in part, without the expressed written permission of Hitachi, Ltd.
- 8. The products (technologies) described in this data sheets are not to be provided to any party whose purpose in their application will hinder maintenance of international peace and safety not are they to be applied to that purpose by their direct purchasers or any third party. When exporting these products (technologies), the necessary procedures are to be taken in accordance with related laws and regulations.

■ For inquiries relating to the products, please contact nearest overseas representatives which is located "Inquiry" portion on the top page of a home page.

HITACHI

Hitachi power semiconductor home page address http://www.hitachi.co.jp/pse